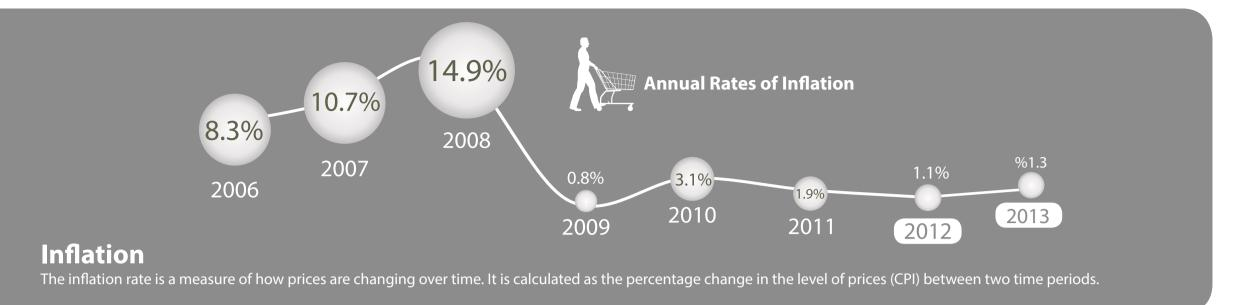
Inflation in Abu Dhabi

June 2014



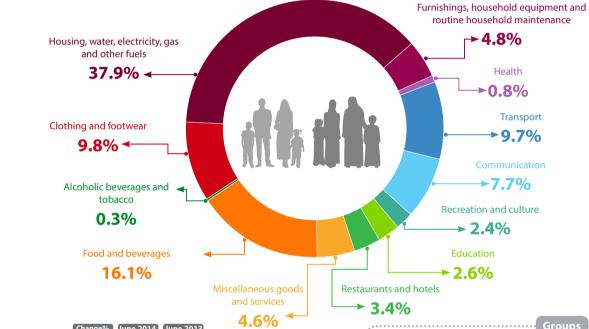


CPI during 2013 & 2014

	Jan	Feb	Mar	Apr	May	Jun	July	Aug	Sep	Oct	Dec	Dec
2013	123.5	123.2	123.5	123.2	123.6	124.1	124.7	125.0	125.9	125.7	125.9	126.0
2014	126.0	126.3	126.4	126.8	127.0	128.8						
Change%		2.6%▲	2.4%▲	2.9%▲	2.8 %▲	3.8%▲						

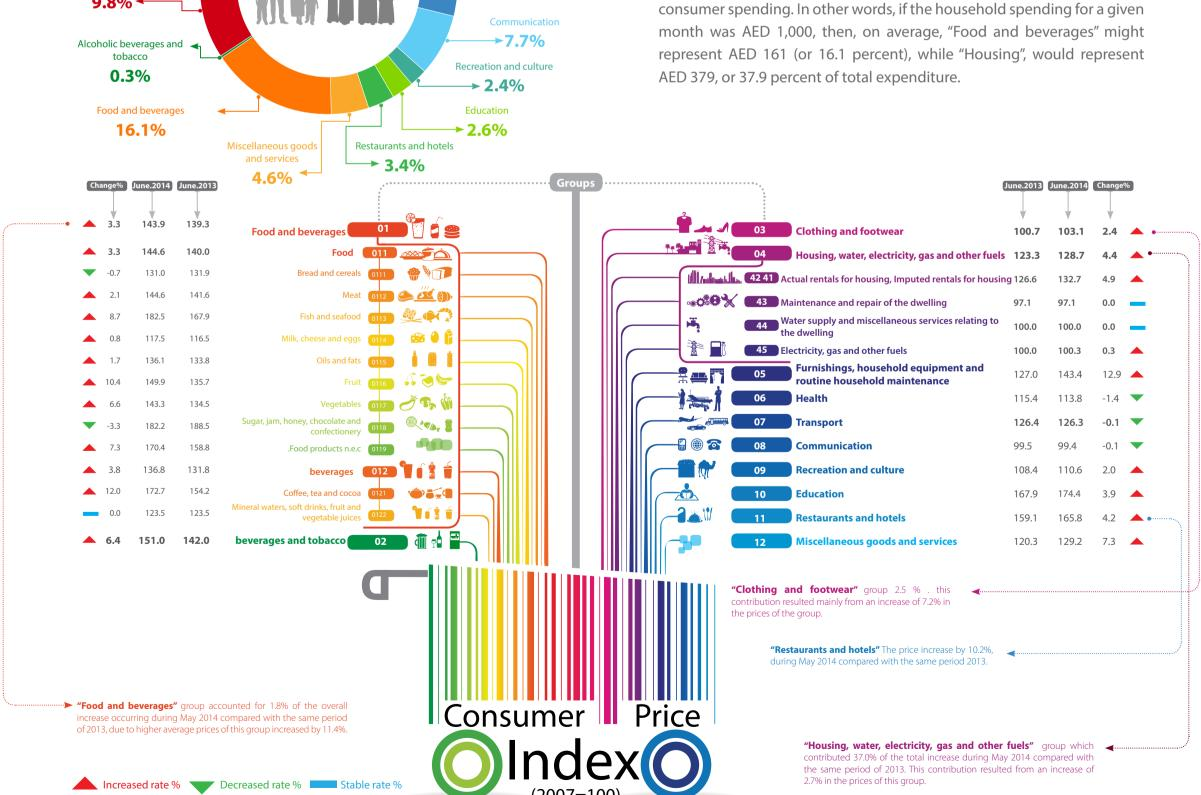
Each month, across Abu Dhabi, SCAD collects the prices of hundreds of goods and services (collectively called the 'basket'). The total cost of this basket for a given month is calculated as an index number (e.g. 123.5). This index number is called the Consumer Price Index or CPI.

Main Expenditure Groups



Weights

Households will spend more on some expenditure groups than other groups. To represent the average spending patterns of consumers, the calculation of the CPI uses weights. That is, the goods and services in the basket are weighted according to the share they constitute of the total consumer spending. In other words, if the household spending for a given represent AED 161 (or 16.1 percent), while "Housing", would represent



Key points: •The inflation rate of consumer prices was 3.8% in June 2014 compared with same month in 2013. •The CPI increased by 1.4% in June 2014 compared with May 2014.











